

ECONOMIC INDICATORS

AGUASCALIENTES

~~~ INVESTMENTS



INVESTMENT PROJECTS



INVESTMENT AMOUNT IN MDP



PROJECTED JOBS DIRECT








ITAEE_{2ND. QUARTER 22}0.3%
Increase of 0.9% compared to the first quarter in 2022, 0.3% inrease compared to the same period of 2021.



 In 2022 it decreased by 1.2% for the month of June compared to the month of May. The Power Generation and Transmission industry stands out.







• Decreased 7.3% compared to the same period of the previous year.

WATER, GAS AND ELECTRICITY INDUSTRY 2.1%

• Increase of 2.1% compared to the same month of the previous year.



• 625,857 people (SECOND TRIMESTER 2022)



• For the month of June 2022, the entity registered an occupancy rate of 96.2%

Sources: ASMS-Unidad de Inteligencia Gobierno del Estado de Aguascalientes Instituto Nacional de Estadística y Geografía Instituto Mexicano del Seguro Social ALTERNATIVAS Y SOLUCIONES MÚLTIPLES DEL SURESTE

COMERCIAL

L 999 159 9861


@ ASMS.MX



MACROECONOMIC STATE INDICATORS

Bacroeconomic state indicators

FOREIGN TRADE (2022) Preliminary figures

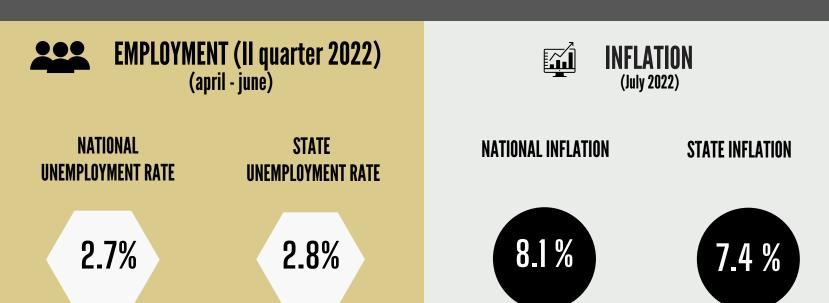


For 2022 (June) the trade balance of Aguascalientes had a positive balance, especially exports from the sectors of parts and accessories for motor vehicles and devices to filter or purify liquids and gases.

FOREIGN DIRECT INVESTMENT (II quarter of 2022)



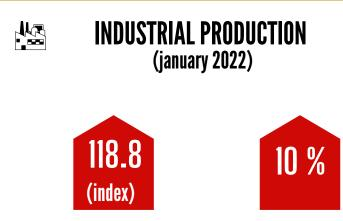
For the II quarter of 2022, the value of Foreign Direct Investment (FDI) was 147.7 million dollars, a figure lower than that obtained in the I quarter of 2022 (270.9), bringing the total for the year to 418.6 million dollars. With a percentage variation of 112.82% compared to the same period in 2021.



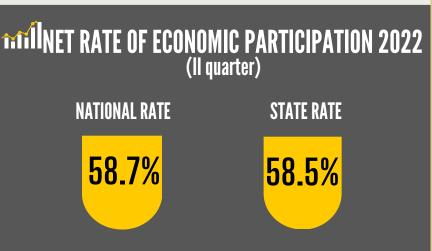


The unemployment rate in Aguascalientes for the II quarter of 2022 was 2.8%, being above the national rate, which was 2.7%

By July 2022, inflation in Aguascalientes was 7.4%, below the national average.



Industrial production had a percentage decrease of 10%, compared to the same period of the previous year



This indicator refers to the proportion of the population aged 15* and over that is available for economic activity. For Aguascalientes this indicator was 58.5% in the first quarter of 2022.

Soruces: ASMS—Unidad de Inteligencia Gobierno del Estado de Aguascalientes Instituto Nacional de Estadística y Geografía Instituto Mexicano del Seguro Social

999 159 9861



COMERCIAL



@ ASMS.MX





ALTERNATIVAS Y SOLUCIONES MÚLTIPLES DEL SURESTE